

Sayari – User Guide



Contents

Introduction	3
Conducting a search	3
Selecting which results to fetch	4
Fetching a result	5
Interacting with your graph	5
Auto and Manual mode	6
Hierarchy view	7
Saving your graph	8
Using your results	8
Apply to All	9
Linking Existing Prospects	
Excluded and Former results	10
Navigating back to your results	
Graph in Onboardings	
Glossary of relationship terms	14



Introduction

Sayari Corporate look up tool allows the user to access a database of over 1 billion publicly available records. The graph function allows a unique view of the corporate ownership structure to be displayed using a unique tool and saved into RiskScreen OnBoard.

Conducting a search

To initiate a search using the Sayari Corporate look up, from the Home Screen select Initiate Corporate Onboarding.

	Welcome to RiskScreen (TEST)								
57	PROSPECT ONBOARDING	- <u>@</u>	CUSTOMER SCREENING						
	Manage Onboardings		Potential Matches Reports						
.	PROSPECT DATA		CUSTOMER DATA						
	Manage Prospects Manage Prospect Groups		Manage Customers						
	Add Prospect		Upload Add New						
	Initiate Corporate Onboarding		Add New						

You will then need to create a Prospect Group for the search results to be saved into. Name your group and select Sayari from the Provider Option drop down. The hit Start(Create Prospect Group).

Initiate Corporate Onboarding	1	🖣 Go back
Name:*	Description:	Search Provider:*
Penguin Books Group		~
Start (Create Prospect Group)	Search prospect groups Go back	Kompany Sayari

The next screen will require you to input the Name of Entity or Person that you wish to search.

Initiate Sayari KYB Lookup for Prospect Group: Penguin Books Group		🌓 Go back
Country Name Town &	Down Dor Dogo	
Search Name/Term.*	Rows Per Page	
Penguin Books	10	Ý
Initiate KYB Lookup Clear Go Back		



Clicking Initiate KYB Lookup will begin the search. You do not need to change the Rows per Page option, as this will not restrict the results – only how many are shown per page.

Selecting which results to fetch

Results will be displayed, the total amount in brackets showing how many matches have been returned.

Initiate Say	ari KYB Lookup for Prospect Group: Penguin Books Group	,	🌓 Go back
Search Name/	Term:*		Rows Per Page
Penguin Bool	(S		10 🗸
Initiate KYE	B Lookup Clear Go Back	Displaying page 1 of 5 << First < Previo	ous 1 ~ Next> Last>>
Sayari KYB	Lookup Results (42)		
1) PENGUIN	BOOKS LIMITED		
Overview	Sources (4) Connections (29)		
Company			
Name	PENGUIN BOOKS LIMITED	Tokens required for Standard Search: 1 Available tokens: 109	Fetch
Identifier	Uk Company Number 00861590 Lei 5299004NU7DNRT9M4K21		
Address	Strand, London, WC2R 0RL 20 VAUXHALL BRIDGE ROAD, LONDON, SW1V 2SA, ENGLA 80 Strand, London WC2R 0NN	ND	
2) PENGUIN	BOOKS SA		
Overview	Sources (1) Connections (18)		

Each results option has 3 tabs that can be navigated through to enable to decision to continue to Fetch the full result.

- Overview tab will give a Summary of the result detail. Country of origin of result will be shown in the flag symbol next to the heading Company. Name, address and any identifiers associated will also be shown in this tab
- Sources Tab will show how many publicly available sources have contributed to this result
- Connections Tab will show the number and type of related parties that feed into this result (and can be displayed within the graph function)

Address data will be shown, when available, and display will show the primary address for the entity record.

NB. Persons and Entity results will be displayed together which may increase the volume of your results. The results will be displayed in the order of the most connections first.



Company row will display a flag symbol showing the countries that the sources are taken from for this entity. Be aware that a result may show multiple country flags – this indicates that sources contributing to this result are drawn from multiple origins.

8) PENGUIN	BOOKS LTD			
Overview	Sources (1) Connections (2)			
Company	CÞ			
Name	PENGUIN BOOKS LTD	Tokens required for Standard Search: 1 Available tokens: 102		Fetch
			li	
Identifier	Xxx Cedar Rose Uid GBC0103606			

Fetching a result

When you have decided which result you would like to Fetch in order to see the full result detail, clicking the orange Fetch button will take you to the Graph screen. This will cost 1 Token. You will see the count of your current tokens next to the Fetch button. This will have 1 Token deducted for each Fetch. Token top-ups can be arranged by contacting support@riskscreen.com

Tokens required for Standard Search: 1	Tatab
Available tokens: 108	Fetch

Interacting with your graph

Now you have fetched the result the view will be of the graph. You will now need to select the result details you wish to use. To begin with all detail is hidden. Expand by clicking on the central node (representing your initial search term) to see data in the navigation bar on the right-hand side of the screen.



RiskScreen	Prospect Onboarding 🔹 Customer Screening 👻 Settings 🔹 Help Logout Lucie Cric. 🕞
PENGUN BOOKS LIMITED	Q Q

The first option from the navigation bar on the right that you could choose to explore is the Expand All function. By clicking on 'add' here you will open the graph fully to display all associated entities. There is the option to deselect – by clicking the red cross icon - and reselect specific connected types – ie. Shareholders, Directors, Owners etc. *see glossary of terms below.

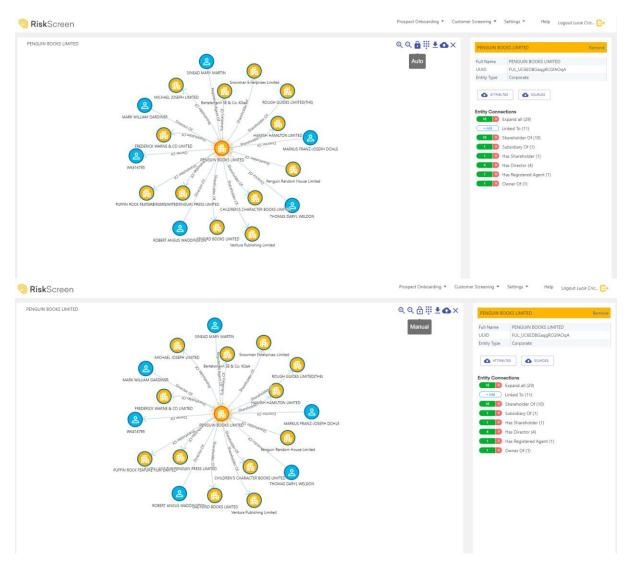


Auto and Manual mode

Moving nodes around can be done in **Manual** mode. Use this function, found in the action bar, to organise your graph so it displays in the visual format you would wish to save. **Auto** mode will release the nodes to be clearly and evenly distributed for an optimised display.



Modes to view your graph in:



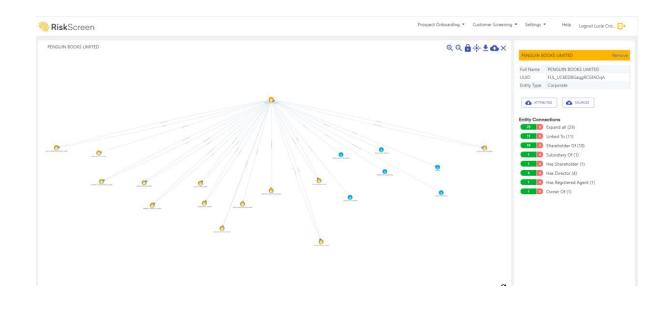
Hierarchy view

You can switch to hierarchy view by using the appropriate function in the action bar, as shown.



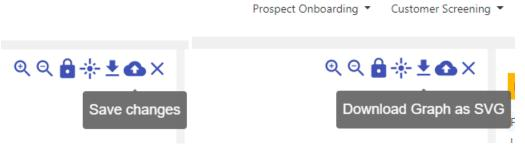
This view will turn the graph on its side enabling you to organise the nodes to represent a hierarchy more accurately within the organisation. You can use this display mode in the same way as the original view, moving the nodes as desired.





Saving your graph

When you are happy with the display organisation you can extract the graph by downloading as SVG file. Saving your graph can be completed by selecting the 'save your changes' action from the action bar, as shown. This will take you away from the graph page, giving you the option to save the fetched results as OnBoardings.



Using your results

Once you have selected the results you wish to save from the graph function you will be taken back to the results page. It is from here that you will need to decide whether to save and onboard any of the related entities. Initially you will see the original search and it's connected attributes. This detail can be collapsed to make viewing easier.

Edit Sayari KYB Lool	kup: 64 for: PENGUIN BOOKS LIMITED		🌓 Go back
Entity Name: Unique Reference:	PENGUIN BOOKS LIMITED FUL_UC6EDBGaqgRCGfAOqA	KYB Lookup Identifier:	64 View Graph Delete
		Tokens required for Standard Search: 1 Available tokens: 107	Edit (Reload)
			11
+ Attributes			Expand All Collapse All



Apply to All

Scroll down through the results page and you will have the option in the 'apply to all' section to select the Prospect details:

- OnBoarding Type
- Prospect Contact Email Address
- Handler User Group
- Handler User
- Action

Once you have added these details the same detail can be selected to auto-populate in the related entities. Select 'Apply to All' to do this.

Apply To All							
Onboarding Type:			Email Address:	Handled By User Group:		Handled By User:	
		~			~		~
Action:							
		~					
Apply To All	Go back						

You will then need to scroll down through the rest of the results to check and populate the other results that you will be saving to your Prospect Group.

If the result has incorrectly populated the 'Corporate' field, this can be changed – **No** indicates a natural person. Be aware when selecting the Onboarding Types for each that they will need to be set on to an appropriate person/entity journey to enable correct screening.

			Corporate:		Prospect Identifie	r:*
			Yes	~	<not saved=""></not>	~
	Email Address:*	Mobile Phone:	No Yes	Re	ference:	
~	luciecrick@riskscreen.com					
	Handled By User:*	Prospect Relationship:		Action:		
~	Lucie Crick (luciecrick@kycglobal.c 🗸	Parent Company	~	Create Pro	spect And Onboardi	ng 🗸
		 Iuciecrick@riskscreen.com Handled By User:* 	 Iuciecrick@riskscreen.com Handled By User:* Prospect Relationship: 	Yes No Yes No Yes No Yes No Yes No Yes No Yes No Yes No Yes No Yes	Email Address:* Mobile Phone: Yes Iuciecrick@riskscreen.com Handled By User:* Prospect Relationship: Action:	Yes <not saved=""> Email Address:* Mobile Phone: Ves Reference: Handled By User:* Prospect Relationship:</not>

If you wish to, at this point add a relevant Interface Reference code you can do so. **NB.** An automatic interface reference will be assigned when this OnBoarding is screened at the normal stage within the OnBoarding journey.

You can add a Prospect Relationship that will then be the label that this entity carries within the Prospect Group.



Entity							
Name* PENGUIN BOOKS LIMITED				Corporate: Yes	~	Prospect Identifier <not saved=""></not>	r:* ~
Onboarding Type:* Company OB	~	Email Address:* luciecrick@riskscreen.com	Mobile Phone:		Interface Re	ference:	
Handled By User Group:* Admin Group	~	Handled By User:* Lucie Crick (luciecrick@kycglobal.⊄ ✔	Prospect Relationship: Parent Company	~	Action: Create Pro	spect And Onboardir	ng 🗸

Linking Existing Prospects

Once you have saved details, under 'Prospect Identifier' option, you will see all existing Prospects that you can choose to link to the current result. This should be used when the Sayari KYB lookup process is being used to retrospectively check clients that are already within the Onboarding system. Selecting this option will ensure that the detail returned from the Sayari KYB lookup is added to the existing Prospect OnBoarding and that there will not be duplications within the Prospect Group.

Entity							
Name*				Corporate:		Prospect Identifie	er:*
PENGUIN BOOKS LIMITED	C			Yes	~	<not saved=""></not>	~
Onboarding Type:* Company OB	~	Email Address:* luciecrick@riskscreen.com	Mobile Phone:		Interface Refe	<link existing=""/> A	PENGUIN BOOKS LIMITED (450513 - 300518) ALLEN LANE THE PENGUIN PRESS LIMITED (450514 - 3005 Bertelsmann SE & Co. KGaA (450515 - 300520)
Handled By User Group:*		Handled By User:*	Prospect Relationship:		Action:		CHILDREN'S CHARACTER BOOKS LIMITED (450516 - 30052 FREDERICK WARNE & CO LIMITED (450517 - 300522)
Admin Group	~	Lucie Crick (luciecrick@kycglobal.c 🗸	Parent Company	~	Create Prosp	<link existing=""/> L <link existing=""/> N <link existing=""/> F	HAMISH HAMILTON LIMITED (450518 - 300523) LADVBIRD BOOKS LIMITED (450519 - 300524) MICHAEL JOSEPH LIMITED (450520 - 300525) PENGUIN PENSION TRUSTEE LIMITED (450522 - 300526) Penguin Random House Limited (450522 - 300527)
- Entity Relationships						<link existing=""/> F <link existing=""/> S	PUFFIN ROCK FEATURE FILM LIMITED (450522 - 300527) PUFFIN ROCK FEATURE FILM LIMITED (450523 - 300528) Snowman Enterprises Limited (450524 - 300529) Ventura Publishing Limited (450525 - 300530)
- 1) ALLEN LANE THE PENGUIN PRESS LIMITED						<link existing=""/> N <link existing=""/> N	MARK WILLIAM GARDINER (450526 - 300531) MARKUS FRANZ-JOSEPH DOHLE (450527 - 300532) ROBERT ANGUS WADDINGTON (450528 - 300533)
Name: Role:	ALLEN LAI Edit Del Linked To	NE THE PENGUIN PRESS LIMITED ete	Position:			<link existing=""/> S <link existing=""/> T	SINEAD MARY MARTIN (450529 - 300534) THOMAS DARYL WELDON (450530 - 300535) WK414795 (450531 - 300536)

Excluded and Former results

If you have left out any results from the graph selection page, these results will still show in your full results page – but they will be collapsed and have the label (Excluded). As shown. If you wish to change this result you can revisit the graph page and re-save with different nodes visible.

Former connections will also be collapsed at the bottom of the results page, these can viewed by



expanding using the + icon.

+ FORMER
+ 12) ROUGH GUIDES LIMITED(THE) - (FORMER)
+ EXCLUDED
+ 13) Bertelsmann SE & Co. KGaA - (EXCLUDED)
+ 14) PENGUIN PENSION TRUSTEE LIMITED - (EXCLUDED)
+ 15) MARK WILLIAM GARDINER - (EXCLUDED)
+ 16) MARKUS FRANZ-JOSEPH DOHLE - (EXCLUDED)
+ 17) ROBERT ANGUS WADDINGTON - (EXCLUDED)
+ 18) THOMAS DARYL WELDON - (EXCLUDED)
+ 19) WK414795 - (EXCLUDED)

Save your listed results to the Prospect Group created at the start of the lookup process by clicking on the 'Save KYB Lookup' button at the very bottom of the results page.

Save KYB Lookup Go back

This will then take you to newly populated Prospect Group. Here you can view all members of the group and their respective OnBoarding journeys. Clicking into the Stage/Status of any of these journeys will take you to that OnBoarding.

ntity					
Prospect					
Name: PENO Onboarding Type: Entit Mobile:		N BOOKS LIMITED emo	ID: Date Added: Email:	450532 Edit De 01 Nov 2021 luciecrick@outlool	
Handler Group: Handler User:	Admin (Lucie Cr		Prospect Sta Prospect Ref	tus: Active	
Onboardings					
Stage/Status		EIDV Reference	Automated Risk Score	Amended Risk Score	Date Created
Data Collection			6		01 Nov 2021

Within that OnBoarding you will now see the summary results from the KYB lookup. You will also be able to view all Attributes associated to this result. This can be minimised for ease of viewing,



selecting 'collapse all'.

Onboarding: 300613		🌓 Go t
Data Collection	Data Approval	Identity erification Identity Approval Screening Compliance Approval
Prospect		
Name: Onboarding Type: Mobile: Handler Group: Handler User: Prospect Group(s):	PENGUIN BOOKS LIMITED Beneficial Owner Admin Group Lucie Crick Penguin Books	ID: 450608 Edit Delete Date Added: 08 Nov 2021 Email: Iuciecrick@riskscreen.com Prospect Status: Active Prospect Ref:
Sayari KYB	Details	View Onboarding Report Download Onboarding Report
, Entity Name: Unique Reference:	PENGUIN BOOKS LIMITED FUL_UC6EDBGaqgRCGfAOqA	KYB Lookup Identifier: 72 Edit Graph Delete
		Tokens required for Standard Search: 1 Available tokens: 96
- Attributes		Zepand All Collapse
– Additional Informati	on	
Corporate Entity Perso	n With Significant Control	~
- Address		
Strand, London, WC2R	ORL	20 VAUXHALL BRIDGE ROAD, LONDON, SW1V 2SA, ENGLAND
Stranu, London, WC2K		

Graph in Onboardings

The graph will also appear within each OnBoarding, just below the Summary and Attributes. It will show with the nodes hidden that you have previously selected. If you wish to amend the nodes shown or rearrange them to display in a particular style for an individual OnBoarding you can do. However, to save a snapshot of the moved nodes you will need to 'Save as SVG' option to keep the changes. When you wish to extract the report for this OnBoarding the graph will appear as a section



of this report.



Navigating back to your results

To navigate back to your graph page or the full results from within the property group layer you can use the navigation options found next to the search name at the top of the Prospect Group page.

View - Will take you to the results page and allow you to quickly view all saved/excluded/former entities

Edit – Will allow you to edit the details of each saved/excluded/former entity – to begin an OnBoarding or to link a previous Prospect.

Graph – Will take you back to the graph view page to edit the organisation of nodes.

Delete – Will delete the entity and associated relationships. You will be asked to confirm this action.

vari KYE	l Lookups					
ID	Entity Name	Entity Type Action		Sayari Lookup		
65	PENGUIN BOOKS LIMITED	Company	View Edit Graph Delete	Tokens required for Standard Search: 1 Available tokens: 102	Reload	

Initiate Sayari KYB Lookup 🕨



Glossary of relationship terms

All terms relate to the 'source entity' – your original search. Usage of terms can be reversed – making 'Of' or 'To' - 'Has'

Receiver Of: The source entity is the receiver of a shipment

Shipper Of: The source entity is the shipper or initiator of a shipment

Supervisor Of: The source entity is reported to be the supervisor of a company. Mainly used in China and Taiwan.

Legal Representative Of: The source entity is reported to be (or have acted as) a legal representative of another entity

Family Of: Source entity is a family member of another entity

Party To: The source entity is a litigant in a legal matter

Legal Successor Of: The source entity inherited the legal personality of a company

Subsidiary Of: The source entity is reported to be a subsidiary of, or indirectly owned by (without direct ownership details provided), a company. Signifies ownership

Issuer Of: The source entity is the issuer of a security

Director Of: The source entity is reported to be a director of a company

Linked To: The source entity is connected to another entity via another type of relationship that does not exist in the current graph ontology

Member of the board Of: The source entity is part of a corporate or statutory body exercising oversight or control

Partner Of: The source entity is a business partner. Signifies ownership

Officer Of: The source entity is reported to be a CEO, president, treasurer, etc. of a company

Legal Predecessor Of: The source entity created or otherwise gave rise to a company

Registered Agent Of: The source entity is reported to be the registered agent, corporate secretary, etc. of a company in a jurisdiction in which that role is more clerical than an officer or director

Branch Of: The source entity is reported to be a branch of a company

Auditor Of: The source entity is reported to be auditor of a company

Lawyer In: The source entity is a lawyer connected to a legal matter in a professional enquiry

Owner Of: The source entity is direct owner of a non-corporate entity (trade name, security, intellectual property, etc.) signifies ownership

Employee Of: The source entity is an employee of a company



Beneficial Owner Of: The source entity is reported to be the indirect or beneficial owner of a company. Signifies Ownership

Liquidator Of: The source entity is reported to be a liquidator of a company

Shareholder Of: The source entity is a direct owner of a company. Signifies Ownership

Founder Of: The source entity is reported to be the founder of a company

Manager Of: The source entity is reported to be a manager of a company

Lawyer Of: The source entity is working in a professional capacity as a lawyer for another entity

